





Datasheet

LED drivers - mini and extreme small

Xitanium 12W 0.08-0.5A 24V 230V

9290 028 03706

Enabling future-proof LED technology

Xitanium LED drivers are designed to operate LED solutions for general lighting applications. Reliability is enhanced by features that protect the connected LED module, e.g. hot wiring, reduced ripple current and thermal derating. Most drivers feature central DC operation. In the coming years LEDs will continue to increase in efficiency, creating challenges for OEMs. With Xitanium LED drivers, flexibility in luminaire design is assured thanks to an adjustable output current. Application-oriented operating windows offer stable lumen output and light quality levels that specifiers and architects demand. The adjustable output current also enables operation of various LED PCB solutions from different manufacturers.

Benefits

- High reliability underpinned by 5 year warranty
- Future-proof flexibility application-oriented operating windows enable LED generation and complexity management
- Compatibility can also be used for other manufacturers' modules or OEMs' own PCB designs

Feature

- Operating windows output current can be adjusted via the Philips MultiOne configurator ('TD' drivers) or with a resistor outside the driver
- Multiple versions DALI dimmable & programmable, trailing-edge dimmable, fixed-current/fixed-output trailing-edge dimmable, fixed-output, and fixed-current/fixed-output
- Wide range of power ratings
- Choice of housing designs linear housing for tracks in '3 in 1' in design, conventional HID housings for downand spotlighting, and SH housing for independent use with strain relief and loop-through

Application

Retail

Electrical input data

Specification item	Value	Unit	Condition
Rated input voltage range	220240	V _{ac}	Performance range
Rated input voltage	230	V _{ac}	
Rated input frequency range	5060	Hz	Performance range
Rated input current	0.07	A	@ rated output power @ rated input voltage
Rated input power	14.5	W	@ rated output power @ rated input voltage
Power factor	0.9		@ rated output power @ rated input voltage
Total harmonic distortion	20	%	@ rated output power @ rated input voltage
Efficiency	83	%	@ rated output power @ rated input voltage
Rated input voltage DC range	186250	V _{dc}	Performance range
Rated input current DC range	≥ 0.08	A _{dc}	Performance range
Input voltage AC range	198264	V _{ac}	Safety operational range
Input frequency AC range	4566	Hz	Safety operational range
Input voltage DC range	168275	V _{dc}	Safety operational range
Isolation input to output	SELV		

Electrical output data


Specification item	Value	Unit	Condition
Regulation method	Constant Current		
Output voltage	824	V _{dc}	
Output voltage max.	60	V	Maximum voltage at open load
Output current	0.080.5	A	
Output current tolerance	± 5	%	
Output current ripple LF	≤ 4	%	Ripple = peak / average @ 1kHz
Output P _{st} ^{LM}	≤1		
Output SVM	≤ 0.5		
Output power	3.612	W	

Electrical data controls input

Specification item	Value	Unit	Condition
Control method	Fixed		

Wiring and Connections

Specification item	Value	Unit	Туре
Input wire cross-section	0.751.5 / 1816	mm ² / AWG	WAGO250 (independent), solid / stranded wire
Input wire strip length	89	mm	
Input wire cross-section	0.51.5 / 2016	mm ² / AWG	WAGO250 (pitch 3.5 mm), solid / stranded wire
Input wire strip length	89	mm	
Output wire cross-section	0.751.5 / 1816	mm ² / AWG	WAGO250 (independent), solid / stranded wire
Output wire strip length	89	mm	
Output wire cross-section	0.51.5 / 2016	mm ² / AWG	WAGO250 (pitch 3.5 mm), solid / stranded wire
Output wire strip length	89	mm	
Maximum cable length	0.6	m	Total length of wiring including LED module, one way

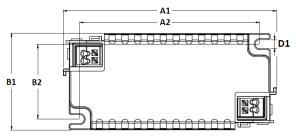


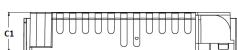
Insulation

Insulation per IEC61347-1	Input	Output
Input		Reinforced
Output	Reinforced	

Dimensions and weight (for housing Mini flat 100x45x19 built-in (2/2p))

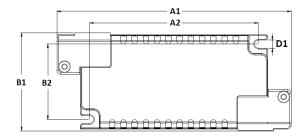
Specification item	Value	Unit	Tolerance (mm)
Length (A1)	100	mm	
Mounting hole distance (A2)	84	mm	
Width (B1)	45	mm	
Width (B2)	35	mm	
Height (C1)	19.4	mm	
Mounting hole diameter (D1)	4.1	mm	
Weight	90	gram	
Housing color	White (RAL 9016)		





Dimensions and weight (for housing Mini flat 125x47x19 independent (2/2p))

Specification item	Value	Unit	Tolerance (mm)
Length (A1)	125	mm	
Mounting hole distance (A2)	84	mm	
Width (B1)	47	mm	
Width (B2)	35	mm	
Height (C1)	19.4	mm	
Mounting hole diameter (D1)	4.1	mm	
Weight	90	gram	
Housing color	White (RAL 9016)		





Logistical data

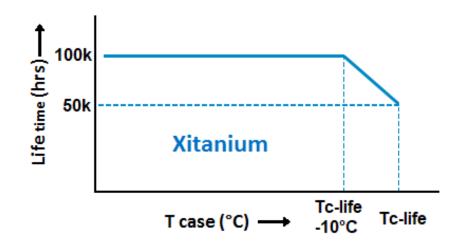
Specification item	Value
Product name	Xitanium 12W 0.08-0.5A 24V 230V
EOC	871951425110600
Logistic code 12NC	9290 028 03706
EAN1 (GTIN)	8719514251106
EAN3	8719514251113
Pieces per box	25
Strain Relief 12NC	929001431106

Operational temperatures and humidity

Specification item	Value	Unit	Condition
Ambient temperature	-20+50	°C	Higher ambient temperature allowed as long as Tcase-max is not
			exceeded
Tcase-max	75	°C	Maximum temperature measured at T _{case} -point
Tcase-life	75	°C	Measured at T _{case} -point
Maximum housing temperature	110	°C	In case of a failure, inherent by design
Relative humidity	1090	%	Non-condensing

Lifetime

Specification item	Value	Unit	Condition
Driver lifetime	50,000	hours	Measured temperature at Tcase-point is Tcase-life. Maximum
			failures = 10%



Storage temperature and humidity

Specification item	Value	Unit	Condition
Ambient temperature	-25+85	°C	
Relative humidity	595	%	Non-condensing

Programmable features

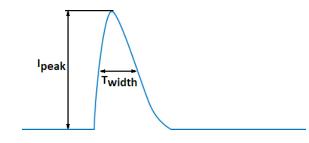
Specification item	Available	Default setting	Condition
Set Adjustable Output Current (AOC)	SimpleSet	80 mA	Approach SimpleSet antenna from the top of driver
OEM Write Protection (OWP)	Yes	OFF	
Luminaire Info	Yes		

Features

Specification item	Value	Condition
Open load protection	Yes	Automatic recovering
Short circuit protection	Yes	Automatic recovering
Over power protection	Yes	Automatic recovering
Hot wiring	No	
Suitable for fixtures with protection class	I and II	per IEC60598

Inrush current

Specification item	Value	Unit	Condition
Inrush current I _{peak}	8.1	A	Input voltage 230V
Inrush current T _{width}	27	μs	Input voltage 230V, measured at 50% I _{peak}
Drivers / MCB 16A type B	≤ 40	pcs	Indicative value



MCB	Rating	Relative number of LED drivers
В	4A	25%
В	6A	40%
В	10A	63%
В	13A	81%
В	16A	100% (stated in datasheet)
В	20A	125%
В	25A	156%
В	32A	200%
В	40A	250%
С	4A	42%
С	6A	63%
С	10A	104%
С	13A	135%
С	16A	170%
С	20A	208%
С	25A	260%
С	32A	340%
С	40A	415%

Driver touch current / protective conductor current

Specification item	Value	Unit	Condition
Typical Touch Current (ins. Class II)	0.7	mA peak	Acc. IEC61347-1. LED module contribution not included

Surge immunity

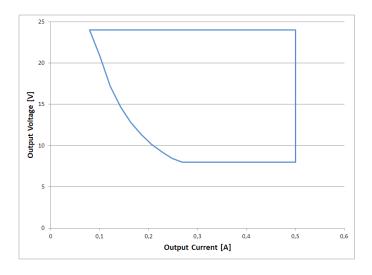
Specification item	Value	Unit	Condition
Mains surge immunity (diff. mode)	1	kV	L-N acc. IEC61000-4-5. 2 Ohm, 1.2/50us, 8/20us
Mains surge immunity (comm. mode)	2	kV	L/N - EQUI: acc. IEC61000-4-5. 12 Ohm, 1.2/50us, 8/20us

Application Info

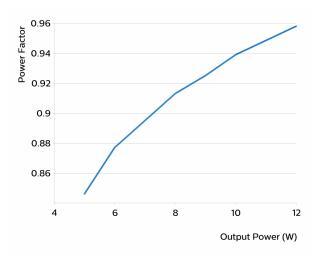
Specification item	Value	
Approval marks	CE / EAC / EL / ENEC / SELV	
Ingress Protection classification (IP)	20	
Noise and hum dB(A)	20	

Graphs

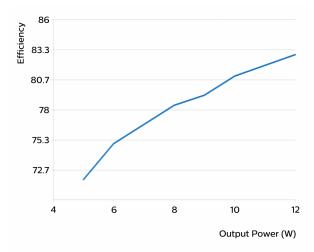
Operating window



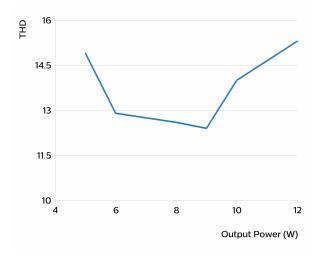
Power factor versus output power



Efficiency versus output power



THD versus output power





 $\hbox{@2020}$ Signify Holding, IBRS 10461, 5600 VB, NL. All rights reserved.

The information provided herein is subject to change without notice. Signify does not give any representation or warranty as to the accuracy or completeness of the information included herein and shall not be liable for any action in reliance thereon. The information presented in this document is not intended as any commercial offer and does not form part of any quotation or contract, unless otherwise agreed by Signify.

Philips and the Philips Shield Emblem are registered trademarks of Koninklijke Philips N.V. All other trademarks are owned by Signify Holding or their respective owners.

Date of release: July 1, 2020 v1